Diploma, Associate Degree, and Certificate Student Outcomes

Summary of Survey Results: 2019 to 2023

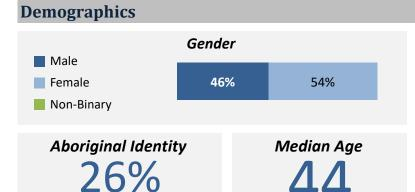
Applied filters:

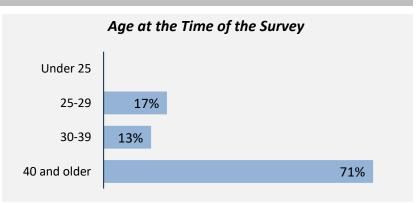
CPC: VCC: Addiction Counselling Skills;



Cohort 48
Respondents 24
Response Rate 50%

Description of Survey Respondents





Further Education

42%

Based on domestic students only.

took further studies after graduating from their program

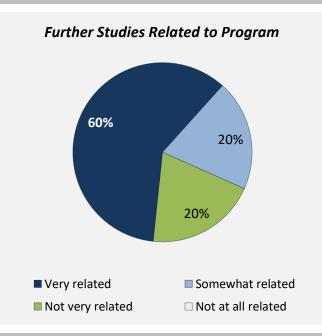
n = 10

78%

of those who had taken further studies said their program prepared them well

21%

of respondents were currently studying



Of those who took further studies at a different institution:

25%

expected transfer credit

11 – 2

Of those who expected transfer credit:

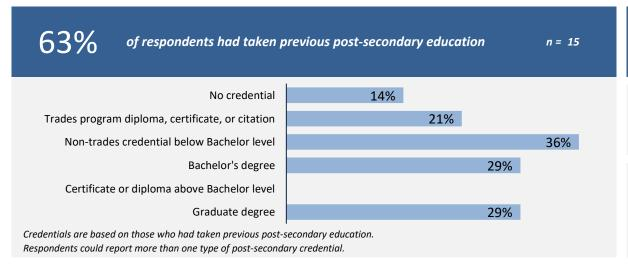
100%

Received transfer credit

50%

were very satisfied or satisfied with their transfer experience

Past Education



Respondents were asked if they took ABE or ESL courses during or prior to their studies

Adult Basic Education

18%

English as a Second Language


5%



Applied filters:

CPC: VCC: Addiction Counselling Skills;

48 **Cohort** 24 Respondents Response Rate 50%



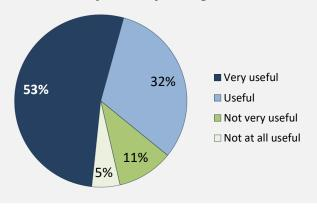
The "Employment rate" is the number employed as a percentage of all respondents. The "Unemployment rate" is the number of unemployed as a percentage of respondents in the labour force.


Weekly Hours Worked **Hourly Wage** (median, main job)

(median, main job)

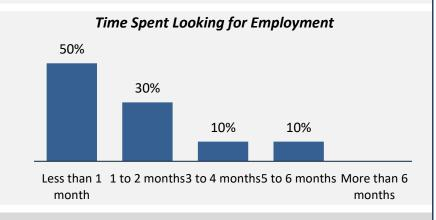
\$21











Top Occupations (4-digit NOC)

			% of those
		# Employed	employed
4212: Social and community service workers		10	53%
4153: Family, marriage and other related counsellors		5	26%
6551: Customer services representatives - financial institutions		1	5%
5211: Library and public archive technicians		1	5%
0423: Managers in social, community and correctional services		1	5%
1243: Medical administrative assistants		1	5%
	Total of top occupations	19	100%
	Total employed	19	

Diploma, Associate Degree, and Certificate Student Outcomes

Summary of Survey Results: 2019 to 2023

Applied filters:

CPC: VCC: Addiction Counselling Skills;

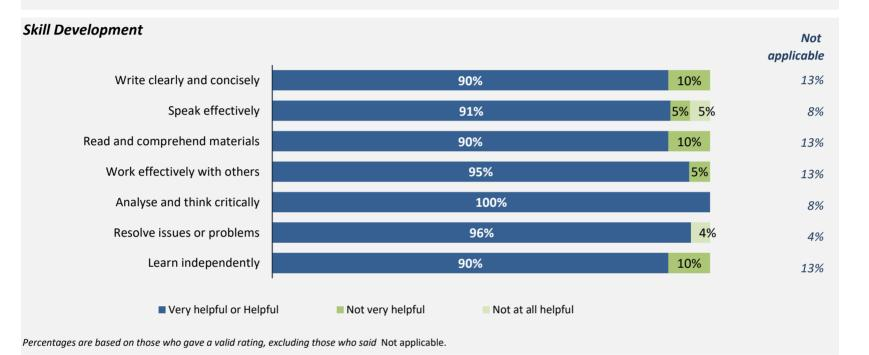


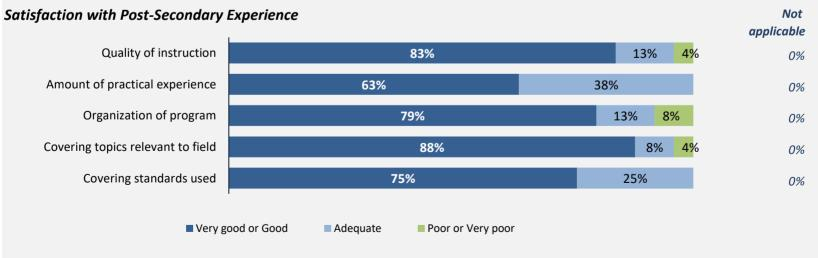
Cohort 48
Respondents 24
Response Rate 50%

Skill Development and Post-Secondary Experience

96%

said they were very satisfied or satisfied with the education they received.





Percentages are based on those who gave a valid rating, excluding those who said Not applicable.