Trades Training Type:

Progressive apprenticeship, Traditional apprenticeship, Trades foundation, and Trades-related vocational programs

Applied filters:

Demographics

Male

Female

CPC: VCC: Automotive Refinishing Preparation Senior Secondary;

Description of Survey Respondents

Gender

94%

39

Cohort

			Respondents	18
			Response Rate	46%
ondents				
		Age at the Time of the Survey		
e	5%	Under 25	100%	
		25-29		
Median Age		30-39		
10				

About the Respondents

Aboriginal Identity

11%

Based on domestic students only

11%

relocated from their hometown to attend program 0%

40 and older

18

took **Adult Basic Education** courses during or prior to their trades training program took English as a Second Language

courses during or prior to their trades training program

Region respondents were living in at the time of the survey



Trades Training Type:

Progressive apprenticeship, Traditional apprenticeship, Trades foundation, and Trades-related vocational programs



Applied filters:

CPC: VCC: Automotive Refinishing Preparation Senior Secondary;

					Cohort pondents onse Rate	39 18 46%
Employment Outcomes						
In the labour force	Employment			Unemployment rate		
The "Employment rate" is the number employed as a percent The "Unemployment rate" is the number of unemployed as a	• • •	the labour force.				
Of those employed:					n = 12	
Employed full-time Employed in training-related job Employed in permanent position	73% 58% 64%		Hourly W (median, mo	ain job)	Hours Wo (median, ma 40	
		\$15 or \$15.01 to \$ \$20.01 to \$	ess 520 525	age Group (m	ain job) 60%	
25%	Not very useful	\$25.01 to \$ \$30.01 to \$ \$35.01 to \$ More than \$	335 640			

Top Occupations (4-digit NOC)	% of those		
	# employed	employed	
7322: Motor vehicle body repairers	4	33%	
6732: Specialized cleaners	4	33%	
9434: Other wood processing machine operators	1	8%	
7452: Material handlers	1	8%	
6322: Cooks	1	8%	
6611: Cashiers	1	8%	

Total of top occupations	12	100%
Total employed	12	Page 2 of 5

Trades Training Type:

Progressive apprenticeship, Traditional apprenticeship, Trades foundation, and Trades-related vocational programs

Applied filters:

CPC: VCC: Automotive Refinishing Preparation Senior Secondary;



Cohort	39
Respondents	18
Response Rate	46%

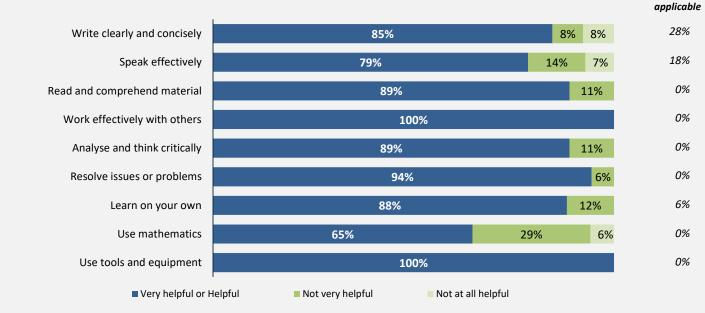
Not

Skill Development and Post-Secondary Experience

100%

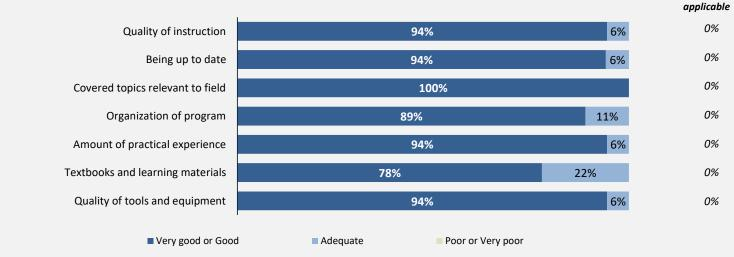
said they were very satisfied or satisfied with the education they received.

Skill Development



Percentages are based on those who gave a valid rating, excluding those who said not applicable.

Satisfaction with Post-Secondary Experience



Percentages are based on those who gave a valid rating, excluding those who said not applicable.

Not

Trades Training Type:

Trades foundation, Trades-related vocational programs



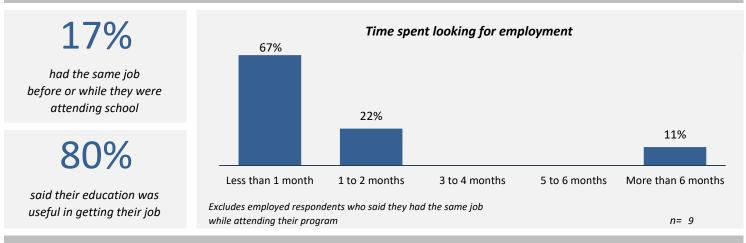
Applied filters:

CPC: VCC: Automotive Refinishing Preparation Senior Secondary;

Cohort	39
Respondents	18
Response Rate	46%

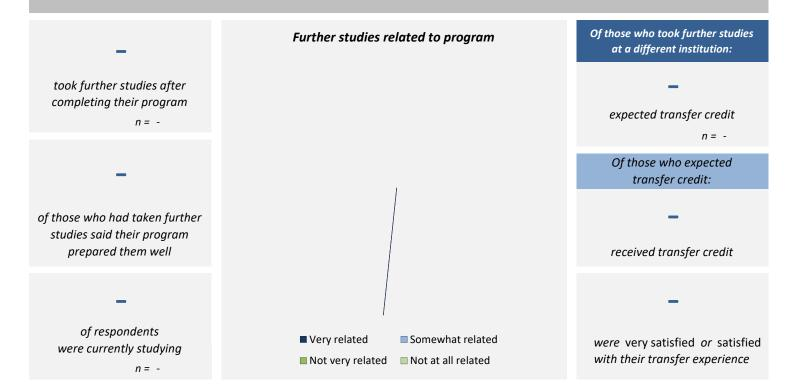
Trades foundation & Trades-related vocational programs

Employment After Leaving School



Other Education

Trades-related vocational respondents only, results are shown for the education they took before and after their program.



Trades Training Type:

Trades foundation, Trades-related vocational programs

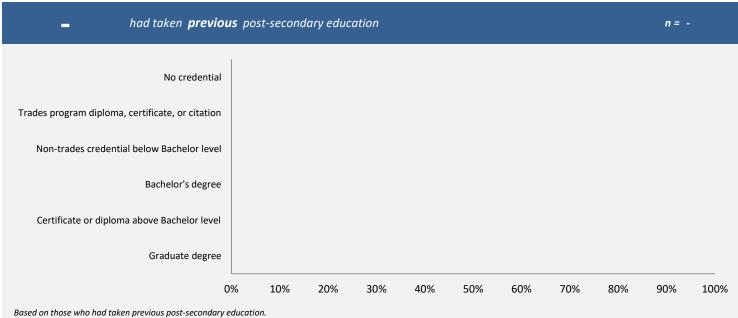


Applied filters:

CPC: VCC: Automotive Refinishing Preparation Senior Secondary;

Cohort	39
Respondents	18
Response Rate	46%

n = 17



Respondents could report more than one type of post-secondary credential.

Transition to Apprenticeship

The following results are for Trades foundation respondents only.

Well

76%

of Trades foundation respondents tried to get employment as an apprentice after they left their program

62%

of those who tried to get employment as an apprentice were successful

