Diploma, Associate Degree, and Certificate Student Outcomes Survey

Summary of Survey Results: 2018 to 2022



Applied filters:

Demographics

CPC: VCC: Fashion Merchandising;

Cohort 19
Respondents 10
Response Rate 53%

Description of Survey Respondents

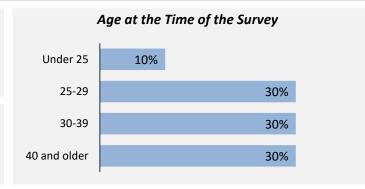
Gender ■ Male ■ Female 80%

Aboriginal Identity

10%

Based on domestic students only.

Median Age



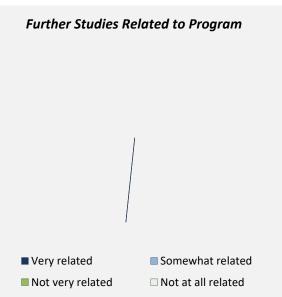
Further Education



of those who had taken further studies said their program prepared them well

0%

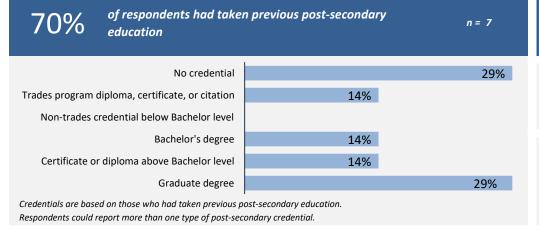
of respondents were currently studying



Received transfer credit

were very satisfied or satisfied with their transfer experience

Past Education



Respondents were asked if they took ABE or ESL courses during or prior to their studies

Adult Basic Education

10%

English as a Second Language

20%

Diploma, Associate Degree, and Certificate Student Outcomes

Summary of Survey Results: 2018 to 2022

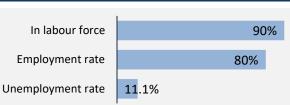


CPC: VCC: Fashion Merchandising;

BCStudent Outcomes Shaping Post-Secondary Education

Cohort 19
Respondents 10
Response Rate 53%

Employment Outcomes



The "Employment rate" is the number employed as a percentage of all respondents. The "Unemployment rate" is the number of unemployed as a percentage of respondents in the labour force.

 Of those employed:
 n = 8

 Employed full-time
 100%

 Employed in permanent job
 100%

 Employed in training-related job
 100%

 Had current job before or during studies
 25%

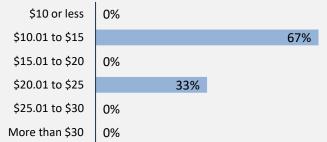
Weekly Hours Worked (median, main job)

40

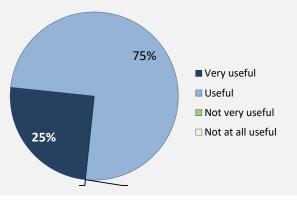
Hourly Wage (median, main job)

\$14

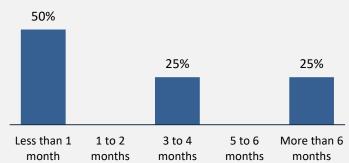
Hourly Wage Group (main job)



Skills and Knowledge Gained Useful in Performing Job



Time Spent Looking for Employment



Top Occupations (4-digit NOC)

		% of those
	# Employed	employed
6421: Retail salespersons	2	25%
0621: Retail and wholesale trade managers	2	25%
9442: Weavers, knitters and other fabric making occupations	1	13%
1123: Professional occupations in advertising, marketing and public relations	1	13%
6411: Sales and account representatives - wholesale trade (non-technical)	1	13%
6211: Retail sales supervisors	1	13%

Total of top occupations	8	100%
Total amployed	Q	

Diploma, Associate Degree, and Certificate Student Outcomes

Summary of Survey Results: 2018 to 2022



Applied filters:

CPC: VCC: Fashion Merchandising;

Cohort 19
Respondents 10
Response Rate 53%

Skill Development and Post-Secondary Experience

100%

said they were very satisfied or satisfied with the education they received.

